

ENGINEERING ADVISING SERVICES

would fit into those programs,

The DEGREE AUDIT REPORT SYSTEM (DARS) (What it is, what it does, and how to use it)

As a student at the University of Tennessee, you have access to the **Degree Audit Report System (DARS)**, which allows you to look at the credits you have on your academic history and see how they fit into the specific requirements of your major. While it defaults to your currently declared major, you can also use this system to look at any major or minor offered at the University of Tennessee to see how your courses

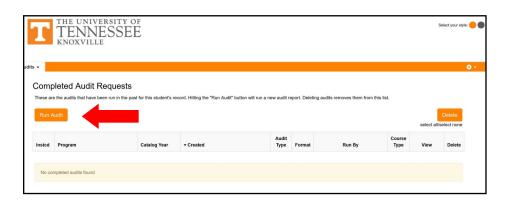
It is important for you to be able to run and interpret your DARS report because this system is the one the registrar uses to check whether or not you have met all the specific requirements for your major in order to graduate. So, it is your responsibility to learn how to use the system, and this sheet will give you the basics on how to access the system and run your report.

TO ACCESS THE DEGREE AUDIT REPORT SYSTEM (DARS):

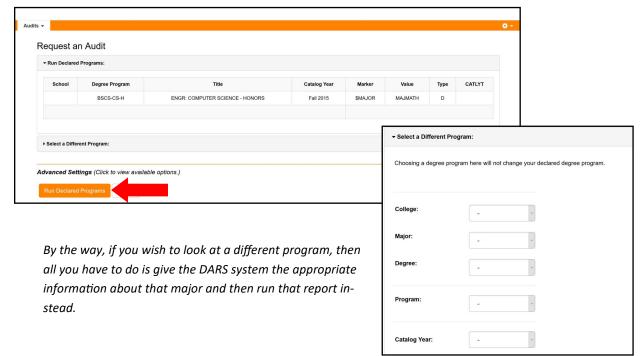
STEP 1—Log into my.utk.edu and then click on the DARS and uTrack link under the Academic Resources heading

STEP 2—Once in the DARS system, click on the **Run Audit** box to begin the process





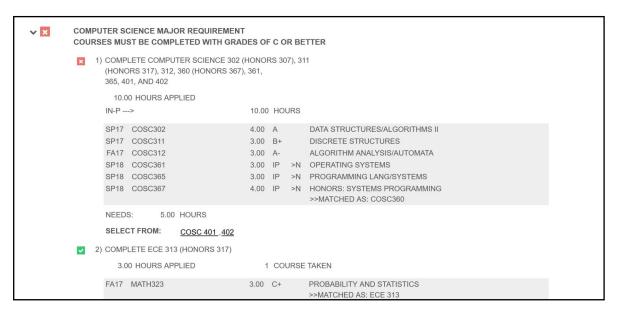
STEP 3—Your declared degree program, along with any second majors or minors you are also doing, will now appear on the list of audits you have requested. To run the report, you would just click on the button that says "Run Declared Programs."



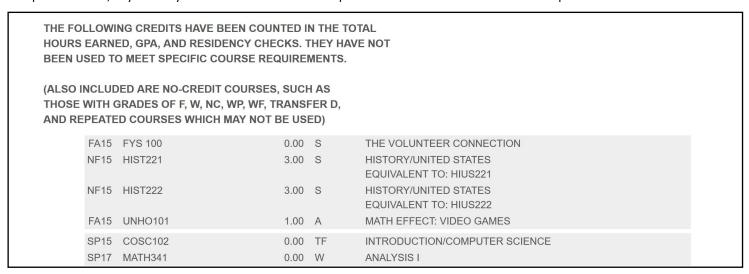
STEP 4—Once you open your DARS report, you should click on the printer friendly icon, so that the full report opens up and you can see all the requirements under each tab of the report.

| YOUR NAME ENGR: COMPUTER SCIENCE - HONORS | | | | | Request Audit |
|--|---------------------|--------------|------------------|--------------|--------------------|
| Prepared On | 01/26/2018 02:09 PM | Program Code | BSCS-CS-H | Catalog Year | Fall 2015 |
| Student ID | | Job ID | 2018012614094173 | | |
| Audit Results | Course History | | | | |
| ☑ Open All S | Sections | | | | ⇒ Printer Friendly |

STEP 5—As you scroll through the report, you will notice that the tabs have different colors. Tabs that are **GREEN** mean that that degree requirement is completed. Tabs that are **RED** show which requirements you have not yet met for your degree, and the DARS report shows which courses are still required to meet that particular requirement for your degree. Tabs that are **BLUE** show course requirements that you are finishing during the current semester.



STEP 6—Finally, any course credits you have that do not fulfill requirements for your degree are listed at the bottom of the DARS report. Likewise, any course you withdrew from or did not pass is also listed at the bottom of the report.



If you still have questions, your academic advisor will also be able to help you learn how to interpret your DARS report so that you can understand what degree requirements you have completed and which ones you still need to finish.

If you have further questions, please contact ENGINEERING ADVISING SERVICES in 316a Perkins Hall, 865-974-4408

